Brand Guidelines



Welcome.

Click on a section to get started.

Pg. 04	Pg. 06	Pg. 08	Pg. 10
Our Story	Our Promise	Our Vision	Our Mission
Pg. 12	Pg. 16	Pg. 19	Pg. 22
Our Values	Brand Messaging	Brand Opportunity	Brand Framework
Pg. 25	Pg. 29	Pg. 33	Pg. 39
Brand	Brand	Logo	Color
Personas	Voice		
Pg. 32	Pg. 46	Pg. 48	Pg. 51
Typography	Graphic Elements	Photography	Brand in Action
	Liements		Action

Our Story

It all started...

When I was 7 years old, my parents - both teachers- got a personal computer for our home. I was lucky that, way back in 1982, they saw the value in giving us early access to that future. I've had a lot of privilege in my life, but growing up with that early connection to personal computing impacted every step of my schooling and my career.

Glowforge offers the same transformation with its 3D laser printing technology. Because our family has a Glowforge, my twins have grown up asking "can I print that?" instead of "can I buy that?" Or as our customers like to say - when you have a Glowforge, every problem looks like a laser problem!

Desktop creating offers the same power that desktop computing did when I was a kid. It takes technology out of industry and makes it accessible to a new generation of children, who can use it to build our future. From kindergarten to grad school, educators and students across the country are making the technology of the future their own with Glowforge.

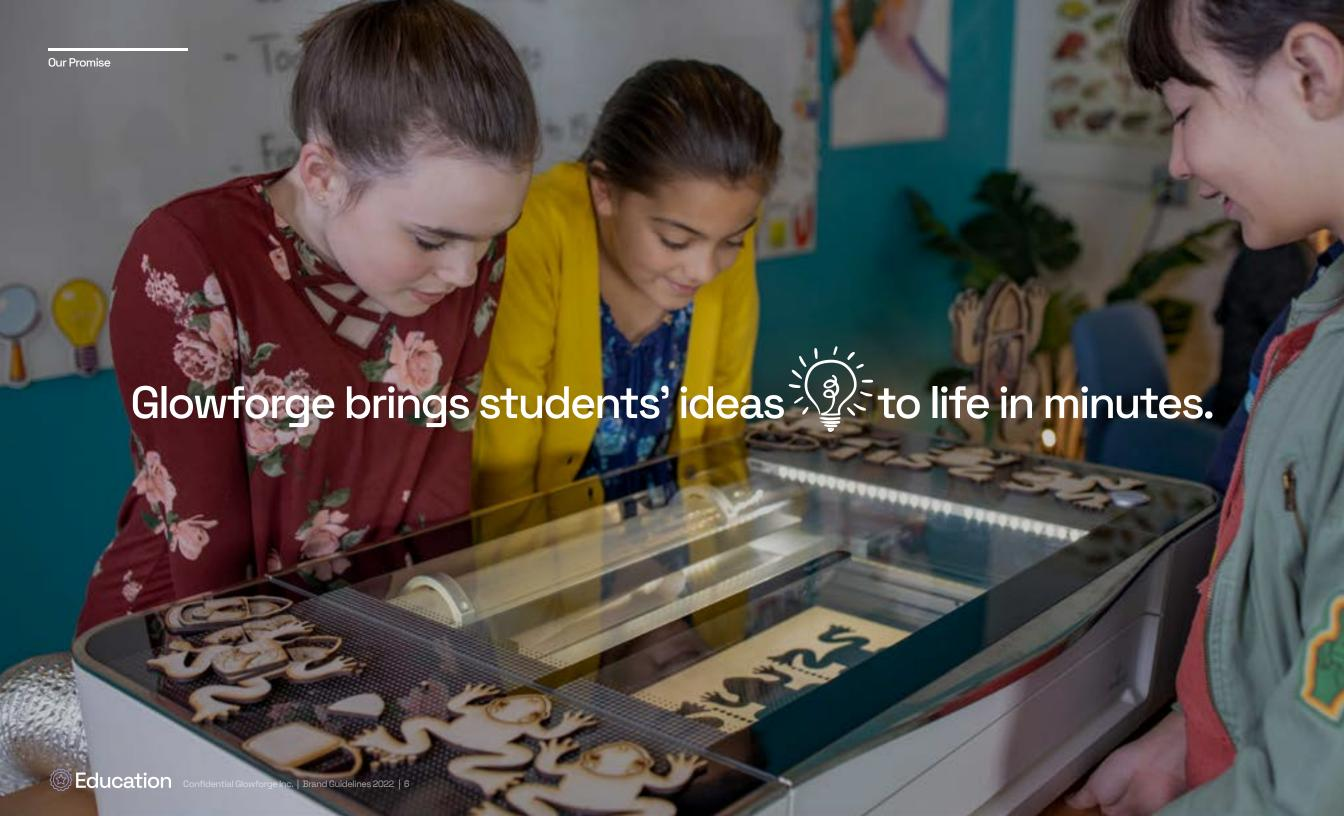
And together, I want to make it available to everyone.



CEO & Co-Founder, Glowforge Inc.



Our Promise



Our Vision

We believe in a future where kids think first about making the things they need, rather than buying them.



Our Mission

We're invested in preparing the next generation for the future by giving them the opportunity to experience the jou of creation.



Our Values

Comprehensive Learning Solution/ Easy to Use/ Built for Every Class/ Fosters Innovation/ Proven Choice in Schools



Why do educators love Glowforqe?

Comprehensive Learning Solution:

- With Glowforge, educators get the 3D laser printer, cloud-based app, design tools, ready-to-go lesson plans, materials, and more - all designed to work together perfectly every time.
- Cuts, scores, traces, and engraves hundreds of different materials.
- Simple to set up and start using. No additional hardware required.

★ Easy to Use:

- The Glowforge App is easy for both teachers and students to use, and requires no design experience.
- Projects set up quickly and can be completed in one class period. Even students who've never used Glowforge can hold their finished creations in a matter of minutes.
- Glowforge gaves time on prep and allows more time for teaching.
- Safe for use in the classroom.

★ Built for Every Class:

- Glowforge 3D laser printer is an equitable and accessible learning solution. It empowers students of all ages, from preschool to postgraduate.
- Glowforge adapts to any learning environment, from 8th grade social studies to 1st grade science.
- Aligns seamlessly to lesson plans and learning standards.

Why do educators love Glowforqe?

Fosters Innovation:

- Glowforge integrates seamlessly into any curricula; from STEAM programs and arts academies, to makerspaces and summer camps, thousands of educators choose Glowforge to empower their students.
- Inspires students to create, to problem-solve, and to unleash their imaginations – all at the push of a button!
- Glowforge's state-of-the-art technology encourages students to hone their digital skills and knowledge in order to prepare them for their future careers – all at the push of a button.
- Educators use Glowforge to help students embrace their curiosity and get excited about learning.
- Supports the 6 C's of Learning: Collaborative, Critical Thinking, Communication, Creativity, Curiosity, Confidence.

Proven Choice in Schools:

- Glowforge is the #1 laser in schools across all 50 states.
- Glowforge is backed by the most active and innovative learning community in the 3D laser printer space, with over 50,000 contributors.
- Glowforge Education website features a catalog of teachertested lesson plans and designs.
- The Glowforge Ambassador Program is a group of exceptional educators that have implemented Glowforge in their classrooms and share their experiences and learnings.

Brand Messaging

NO TOOLS OR DESIGN EXPERIENCE REQUIRED.

With Glowforge, it's easy to create with hundreds of materials at the push of a button.

Safety

Glowforge takes the power of a factory and makes it safe for students, for worry-free creation in any classroom, from kindergarten to high school.

ග Integration

Glowforge integrates seamlessly into existing curricula, so teachers can spend more time teaching and less time planning. Plus, students, teachers, and parents alike can experience the magic with the easy-to-use Glowforge App.

Community

With hundreds of lessons created and tested by educators, the Glowforge community makes it easy to connect with a network of teachers and creators.



With Glowforge Education, we're inspiring students to CREATE their world.



Brand Opportunity

How we describe our purpose.



In an increasingly complex world, educators are constrained by limited resources, shrinking budgets, and not enough time. In just a single class period, teachers are working to engage their students, prepare them for the future, and teach valuable lessons. With Glowforge, educators and students can do all this and more at the press of a button.

Solution:

Glowforge's trailblazing technology fosters student engagement, imagination, and, most importantly, fun. Print acrylic model frogs for biology, wooden stencils for art class, or illuminated models of the solar system for the science lab. Glowforge pairs with any curricula or subject, so teachers and parents alike can better cultivate innovation, self-expression, and creativity in their kids.

Result:

Glowforge is the adaptable, easy-to-use 3D laser printer that future-proofs classrooms and gets kids excited about learning. Go from idea to printed result in just one class period with the easy-touse App. Glowforge can cut, score, trace, and engrave hundreds of materials, making it easy for students to create their world in wood, acrylic, paper, stone, leather, cardboard, and even food.



Brand Framework

Our Promise:

Glowforge brings students' ideas to life in minutes.

Our Vision:

We believe in a future where kids think first about making the things they need, rather than buying them.

Our Mission:

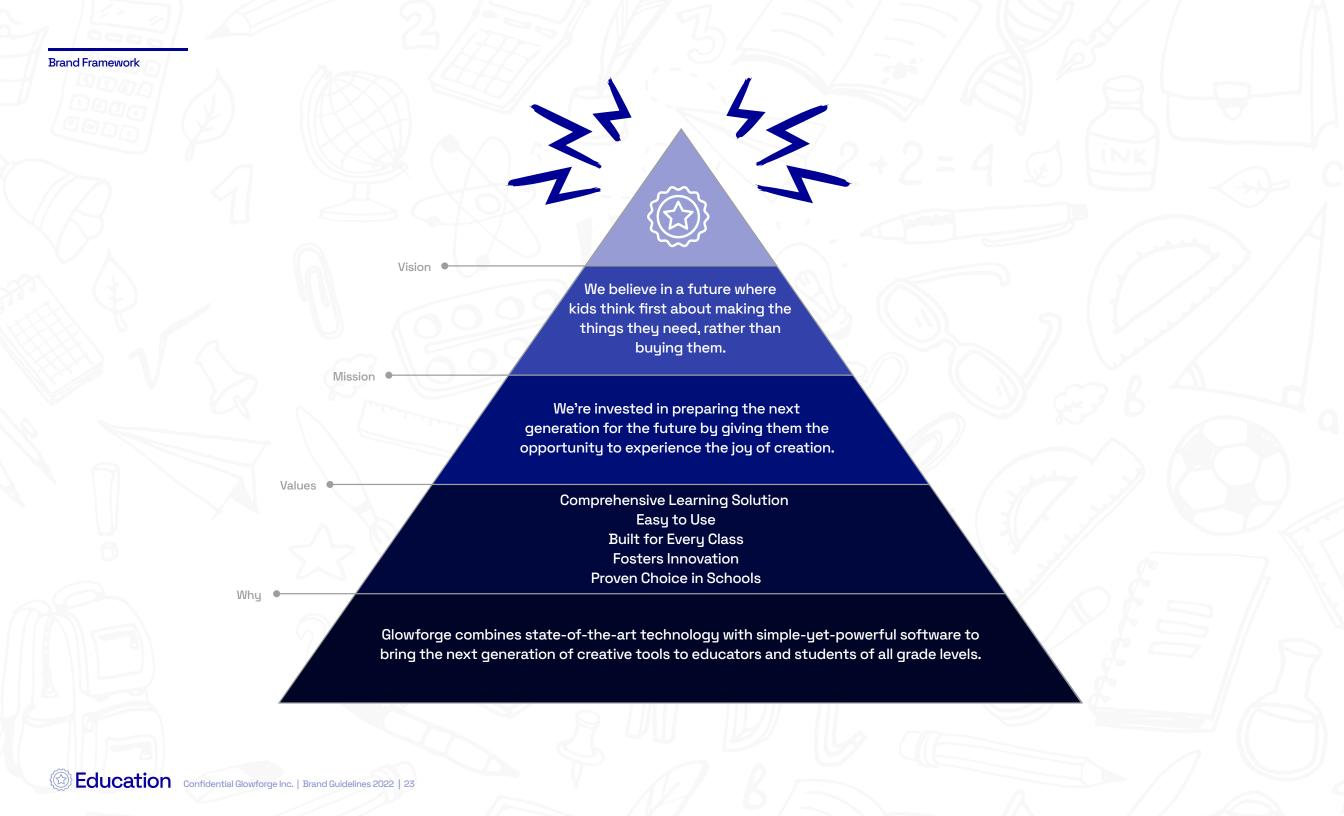
We're invested in preparing the next generation for the future by giving them the opportunity to experience the joy of creation.

Our Values:

- Comprehensive Learning Solution
- Easy to Use
- Built for Every Class
- Fosters Innovation
- Proven Choice in Schools

Why We're Different:

Glowforge combines state-of-the-art technology with simple-yetpowerful software to bring the next generation of creative tools to educators and students of all grade levels.



Brand Personas



Teachers Empowering students.



Administrators Nurturing school culture.



Dist. Admins Promoting innovation.



Parents Engaging in education.



Students Unlocking imagination.

and Personas	Teachers	Admins	Dist. Admins	Parents	Students
Purpose	"Teaching" - they use GF to teach their students important skills through engaging lessons.	"Evaluating" - they determine the programs that will lead to student success at their school.	"Planning" - they develop new learning initiatives to integrate technology into classrooms.	"Connecting" - they are emotionally and intellectually connecting with their kids by making at-home learning fun and engaging.	"Learning" - They use GF to make and invent. They are problem-solving and creating imaginatively. Building their own solutions, and learning valuable skills at school and at home.
Drivers	GF allows them to empower their students to think creatively and use technology effectively. They feel satisfaction from seeing their students succeed.	GF allows them to use new technologies to effectively support student success in their school.	GF allows them to use new technologies to support student success across the entire district.	GF allows them to be the "hero" to their family. They see their children's imaginations grow and feel pride in their kids' creations.	GF allows them to develop their self-confidence, learn valuable skills, and explore new subjects and career tracks. They love solving their own problems, and mastering a creative tool.
Behaviors	They teach engineering, design, art, creativity, science, math, entrepreneurship. They use GF to spark students' imagination.	They nurture the school cultures. They approve the budgets for new technologies like GF, and oversee the implementation of new programs.	They develop, implement, coordinate, and evaluate instructional programs at all grade levels. In charge of district budget decisions.	They engage with their children's education, and observe growth, joy, excitement, and inspiration in their kids.	They use GF to bring their imaginations to life. They learn new skills, think creatively, and master new technologies. They problem-solve and grow their critical thinking.
Connection	They know that GF can make everyday special by giving kids exciting and creative opportunities to learn.	They know that student engagement is key to creating a successful classroom. They use GF to create interactive learning experiences that advance their school's prestige.	They understand the value of high-quality, equitable, and individualized learning experiences that use new technologies.	Parents share joy, love, and connections with their kids, all created with their Glowforge.	They push boundaries with technology. They allow their teachers, peers, and parents to dream big through their creations.
Needs	Safe for students, easy-to-use, and simple to adapt to lesson plans/curricula.	Safe, easy-to-use, and effective. It pairs with the school's educational and technological	Equitable and accessible for all students, and simple to integrate into learning	Safe and easy for their kids to use, and adapts easily for at- home learning. It inspires their	The paintbrush they never imagined possible. It unlocks new ideas, new forms of

initiatives. It needs to align with district's educational budgets.

kids' imaginations.

expression, new mediums to

explore, and new ways to learn.



initiatives.

	Teachers	Admins	Dist. Admins	Parents	Students
Features/ Benefits	Printer Speed enables multiple students to finish projects within a class period. App/Premium ensures that students and teachers can make, customize, and print projects. Lesson library / catalog instantly integrates Glowforge into existing curricula Proofgrade makes for perfect prints every time. Makes GF prints easy to set-up and saves time on adjusting print settings Trace brings students' own artwork to life for ultimate creative expression. Air Filter keeps students and teachers safe in every classroom	Printer safety features (sensors, lids, etc) ensure that students, teachers, and staff will be safe when printing. App/Premium is easy to learn for teachers and students alike, and makes GF even simpler to use in the classroom. Air Filter keeps students and staff safe in all the spaces they want to use GF. Proofgrade is a set of safe materials that the school can easily keep in supply so that all projects come together quickly and simply.	App/Premium is easy to learn for teachers and students alike, and makes GF even simpler to use in the classroom. Lesson library/catalog ensures that GF seamlessly integrates into district-wide curriculum requirements Proofgrade comes in bulk orders, so that materials can be evenly distributed to all schools and classrooms. Glowforge ecosystem means that with a single investment, the entire district gets access to all of GF's features: printers, air filters, materials, designs, etc.	Printer safety features ensure that GF can be used at home. App/premium is easy to use so that kids can take the lead in activities and lessons. Catalog/lesson library means no design experience is necessary before getting started with Glowforge. Air Filter makes it possible to print anywhere in the house.	App/premium is powerful, accessible, and easy to use, so that students can bring their ideas to life. Trace helps students create, customize, and express themselves in a totally unique way. File types allow kids to design in whatever software they like so they can make their design dreams a reality.
Use Cases	Primary: using Glowforge as a part of lessons in the classroom. Eg. Printing models of frogs in acrylic for the biology class project on dissection. Secondary: using Glowforgemade products to support classroom fundraising.	Primary: supporting using Glowforge as a part of lessons in the classroom Secondary: using GF-made products to support school fundraising. Eg. Organizing an auction for student's artworks made with Glowforge.	Primary: enabling integrating Glowforge into schools and classrooms. Secondary: improving district standing by supporting technology-based initiatives. Eg. Hosting a forum for educators to share how they used GF to enhance lesson	Primary: using Glowforge for at-home learning. Eg. Customizing a tote-bag to store their art supplies. Secondary: using Glowforge with their kids to create home-improvement projects or gifts for family/friends.	Primary: using Glowforge to create projects and learn new skills in the classroom. Eg. Using the "Trace" tool to print their own drawings on anything! Secondary: using Glowforge at home with their parents to create anything they can dream

plans.

Tertiary: improving school

climate and culture by enabling technology-based initiatives.

Brand Voice

Do's	Don'ts
✓ Hands-on	× Impersonal
✓ Easy-to-use	× Difficult
✓ Safe	X Dangerous/Hazardous
✓ Accessible	X Industrial
✓ Equitable + Inclusive	X Exclusive
✓ Engaging	X Tedious
✓ Print, Etch, Engrave, Sculpt	X Scorch, Burn, Ignite, Destroy
✓ Limitless	X Restrictive
✓ Kids/Students	× Kiddos

Educators	The entire school staff, teachers, instructors, librarians, admins, etc.
Students, Kids	Students
Teachers	Teachers, instructors, teachers on special assignment
Administrators	Principals, Superintendents, district admins
21st Century skills	Skills essential to preparing students for the challenges of work, life, and citizenship in the 21st century and beyond. Skills that foster ongoing curiosity and innovation in our economy and our democracy.
STEM	Science, Technology, Engineering, Art, Math
Learning Environment	Encompasses learning resources and technology, means of teaching, and modes of learning
Curriculum/a	Academic content /framework taught in a school
PBL	Project Based Learning
Educators	The entire school staff, teachers, instructors, librarians, admins, etc.
SEL	Social Emotional Learning

Instructional Supports	Applying tech resources and processes to create, enhance, and support learning
School Climate	Quality and character of school life
Design-Thinking	A process for solving problems by prioritizing the user's needs. It relies on understanding how people interact with their environments, and uses an iterative, hands-on approach to creating innovative solutions.
Civic Engagement	Participating in civic and community activities that are political, social, humanitarian, and environmental. Includes school-fundraising activities when discussed in an educational context.
CCSS	Common Core State Standards - set of high-quality academic standards in math and ELA
TEKS	Texas Essential Knowledge and Skills - K12 standards and detailed curriculum for all subject areas
NGSS	Next Generation Science Standards - K-12 science content standards, three dimensions include practices, core ideas, crosscutting



Logo Anatomy

The Glowforge Education logo lockup is comprised of three components: the "star" symbol, the "Education" sub-brand workmark and the primary Glowforge® wordmark set underneath. They should never be disconnected or separated.



Primary Logo Lockup

Logo

Logo Clearspace

There should always be clear space around the logo to ensure maximum impact and to keep the mark from looking cluttered. The clear space must be substantially separated from other logos, trademarks, copy, illustrations, and photography.

The 'E' in the Education wordmark should be used as a guide to establish clearspace. Always maintain this minimum clear space, even when proportionally scaling the logo.



Logo Color Usage

The Glowforge Edu logo must always be used in either in its full brand color; Midnight (on white or light backgrounds) or in white with the symbol and Glowforge wordmark set in "light" Midnight (as shown). The logos can be used over imagery or video, but when doing so, make sure there is enough contrast so that the logo remains legible and always shown in white.









Logo

Co-branding

When using the Glowforge Edu logo in conjunction with another logo, please use a thin vertical eparator line (preferably in the core brand color; Midnight) This will ensure appropriate separation and prevent visual conflict.

Please ensure that you follow the same clearspace guidelines around the Glowforge Edu + [co-brand] lockup. When pairing a cobrand logo make sure it is even placed within the invinsible rectangular space created by the Glowforge Edu lockup, as shown.











glowforge

coursera



Logo Misuse

Our logo identity is extremely important for Glowforge brand equity and the integrity of our marketing and advertising. To illustrate logo best use practices, please review the examples shown here.

If you have any questions or doubts on how to properly use and apply our logo please contact the Glowforge brand team: creative@glowforge.com

Do not rearrange the logo lockup/signature



Do not distort the logo



Always display the Glowforge logo with the logo signature



Do not use drop shadows or any other effects



Do not change the logo with any gradient combinations.



Do not re-create using any other typeface



Do not use unapproved brand colors.







Do not outline logotype





Do not separate the icon from the logo wordmark



Color © Education Confidential Glowforge Inc. | Brand Guidelines 2022

Color

Midnight

Midnight is the Glowforge Edu core color. It is a subtle nod to our use of vivid acrylics and manufactured materials with a confident and versatile color symbolizing stability and reliability. With origins in the color blue it has meaning in loyalty, honesty, trust, responsibility, and wisdom. This color choice is our way of building strong connections, perfectly suited for the Glowforge Edu brand.

Midnight

#000196 HEX

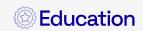
RGB 0, 1, 150

CMYK 100, 98, 5, 6

PMS PANTONE 072 C



LIGHT: #979DD4



Color

Magic

Magic is the Glowforge parent-brand core color family which symbolizes positive energy and optimism meant to inspire creativity and promote growth. Magic should only be used when referring to the Glowforge brand and should not be used when only advertising Glowforge Edu.


Magic

HEX #26B8CE

RGB 38, 184, 206

70, 4, 18, 0 **CMYK**

PMS PANTONE 319 C





Typography

Space Grotesk

Primary Brand Tupeface

Space Grotesk is an open-source font family, hosted by Google Fonts. Only use Space Grotesk and its three weights shown in principle communications. When used consistently, it helps create powerful recognition and distinction for our brand.

Note: For digital applications that only use a system font where Space Grotesk is not available use Arial and Arial Black.

Aa - Requiar Regular is used for feature paragraphs, captions, callouts and smaller details in marketing communications. Aa - Medium Medium is the primary font used for paragraphs or longer text blocks such as articles or descriptions. Aa - SemiBold SemiBold acts as our button text in digital applications and can be used to highlight words and phrases that need extra emphasis such as headings and subheadings across the brand where a bigger impact is needed.

Aa Bb Cc Dd Ee Ff Gg Hh Ii Jj Kk LI Mm Nn Oo Pp Qq Rr Ss Tt Uu Vv Ww Xx Yy Zz 0123456789

ABCDEFGHIJKLMNOPQRSTUVWXYZ ?&!abcdefghijklmnopgrstuvwxyz \$12.34 €5,67 £8.90 Quattro são provençal jutro Kranz révènement Über the Joaquim groß niektóre Right vista dan førende wedstrijd vero merhaba ilmoituksia

Alternate Typefaces

Exo 2 is the preferred font when large amounts of copy are needed in any particular medium e.g. body copy, articles, etc. For short copy such as labels or callouts we have selected a brand-specific and fun font called Chalkduster, however it should be used in a limited capacity.



Aa - Regular



Aa Bb Cc Dd Ee Ff Gg Hh Ii Jj Kk Ll Mm Nn Oo Pp Qq Rr Ss Tt Uu Vv Ww Xx Yy Zz 0123456789

ABCDEFGHIJKLMNOPORSTUVWXYZ?&!abcdefghijklmnopgrstuvwxyz\$12.34 €5,67 £8.90 Quattro são provençal jutro Kranz révènement.

Chalkduster

AA - REGULAR

Regular is used for very small and short text e.g. labels, callouts that add emphasis to specific copy. Should be used minimally and in upper case only.

ABCDEFGHIJKLMNOPQRSTUV WXYZ 0123456789

ABCDEFGHIJKLMNOPQRSTUVWXYZ \$12.34 LOREM IPSUM DOLOR SIT AMET, CONSECTETUER ADIPISCING ELIT.

Typography

Type Specimen

The example to the right shows a proper hierarchy of typographic elements for the Glowforge Edu identity. This is for general guidance of digital-use only as the exact size of relationships are up to the discretion of the design and purpose. These styles may be broken apart or scaled to create different emphasis on a case-by-case bases.

Note: Avoid using uppercase word usage wherever possible except when used for callouts or labels as shown (use Chalkduster). For body-copy only use Exo2 Regular font.

Lessons created by educators like you.

Find out why Glowforge is the top choice for educators. -

H2 - Space Grotesk SemiBold -25 Tracking

H1 - Space Grotesk Medium -50 Tracking

Our Tutorials

H3 - Space Grotesk SemiBold -25 Tracking

See how Glowforge can help students from K-12 and even higher education discover their own ability to make things with the push of a button.

P - Exo2 Regular -5 Tracking, relationship between body copy type size and leading is always 1 to 1.25em.

Callout/Label - Chalkduster uppercase -50 tracking

> CTA Text - Space Grotesk SemiBold | Center-Aligned (within button size)

View Our Tutorials →





Alternate Character Glyphs (Digital-only) specifically for web accesibility and readability purposes, we use these alternates on all lowercase g's and y's so they are more quickly and accurately analyzed by the human eye and impaired users.

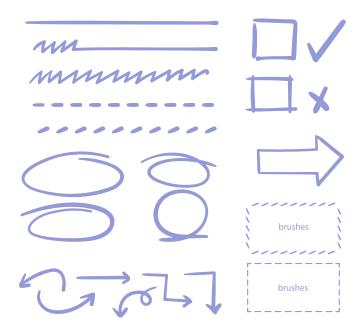
Graphic Elements

Iconography

These selected icons and hand drawn illustrations add emphasis and attention to our brand advertising and communications in a fun and creative way.


We organized them into categories for proper usage. When used moderately and minimally, they add energetic and playful emphasis without distracting from the main idea.

For custom icons or doodle illustrations please contact creative@glowforge.com




Fun (General-use)





Education Sub-Brand (only) Doodles



Photography

Lifestyle

We compose our imagery carefully to craft believable stories that are compelling and informative, typically showcasing the product and our characters in realistic environments. Our photographic style is genuine, action-oriented and compelling, and seeks to create emotive energy and interesting stories that feel natural and draw the viewer in the moment.



Product

Our products should be positioned preferably on a white background. In special cases our products can be showcased on top of a circular shape filled with our brand color to add emphasis (as shown).

Only use the product photography supplied. For specific product photos please contact the Glowforge brand team: creative@glowforge.com



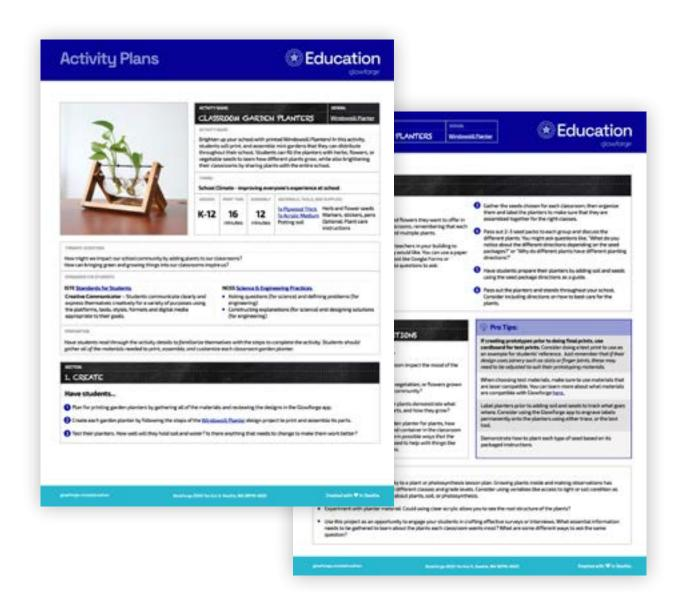
Brand in Action

Brand in Action

Brand Collateral

Our marketing collateral will typically be created in-house and supplied by the Glowforge Creative Team, however there may be certain cases in which you need to create sales or marketing collateral. The example to the right is how our brand design is applied to page layouts.

For pre-exisiting collateral templates contact the Glowforge brand team: creative@glowforge.com




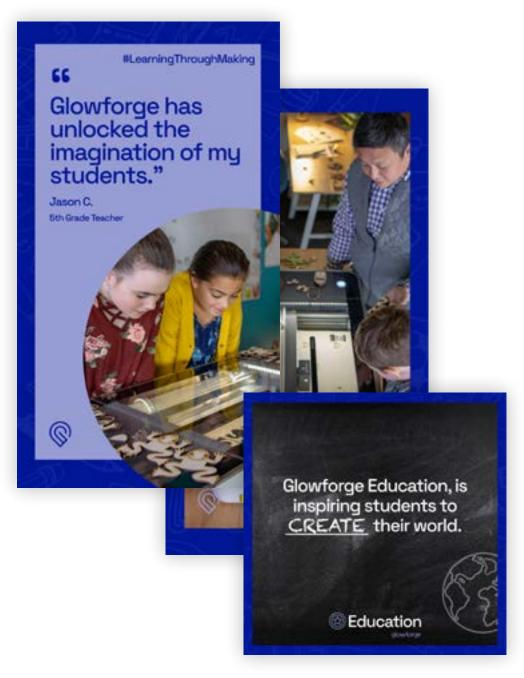
Social Media Design

Our social media goals are to share product knowledge and benefits, as well as create meaningful content that builds credibility and ultimately leads customers to engage with Glowforge. Our creative team has created a series of graphic templates to use for all social platforms. Do not deviate from these templates unless otherwise approved.

The following hashtags are approved for use when promoting the Glowforge Edu subbrand on social media:

#GlowforgeEDU #CreateYourWorld #LearningThroughMaking





Email Design

This is an example of how our brand is executed in email newsletter layouts.



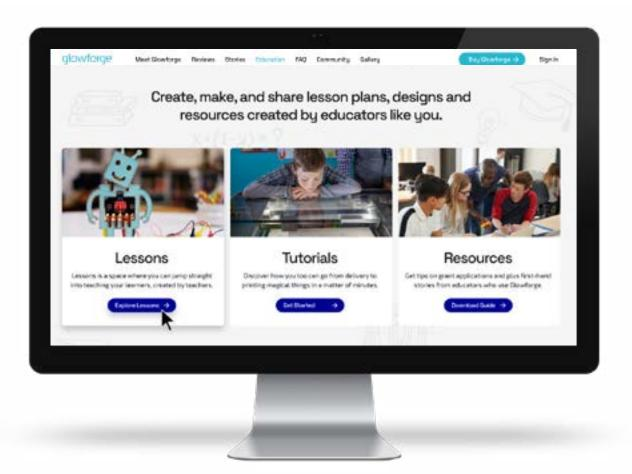


Brand in Action

Website

To see our brand online visit:

https://education.glowforge.com



Ready to make something magical?

For further assistance with any Glowforge brand assets please contact rebecca.jakubson@glowforge.com for guidance.

